

## AAVA 310/P T2 0,25kW (std) (502403114)

### **GENERAL DATA**



#### HIGH PRESSURE WITH BACKWARD IMPELLER

#### MANUFACTURING FEATURES:

- Fan made of Fe360 sheet. The fan paint finish is based on a Qualicoat polyester powder coating stoved at 200°C, with an average film thickness of 70 microns. Average heat resistence of coating is 180°C with peaks of 200°C.
- Fully welded housing.
- High efficiency simple inlet backward impeller with self-cleaning system made of Fe360 sheet statically and dynamically balanced. Impellers are painted with polyester primer that resists temperatures up to  $300^{\circ}$ C.
- Standard asynchronous squirrel-cage motor with IP-55 protection and class F insulation. Manufactured with standard voltages: 230/400V 50Hz in three phase motors up to 4kW and 400/690V 50Hz for higher powers.
- It allows adjusting the orientation locally from models 220 to 630. Models sizes from 710 to 1000 size the orientation is fixed.
- Available positions (to be indicated in case of order): LG270, LG0, LG45, LG90, LG135, LG180, LG225, LG315, RD0, RD45, RD90, RD135, RD180, RD225, RD270, RD315.
- The indicated codes correspond to the model in position LG270

#### APPLICATIONS:

Designed for inline installation, they are suitable for:

- Industrial applications, extraction or injection of air.
- Cooling of machines and parts.
- Clean air transport.
- Exhaust after filters, separators and cyclones.
- Pneumatic transport.
- Maximum working temperature: carried air:  $130^{\circ}$ C, ambient:  $60^{\circ}$ C.

### UNDER REQUEST

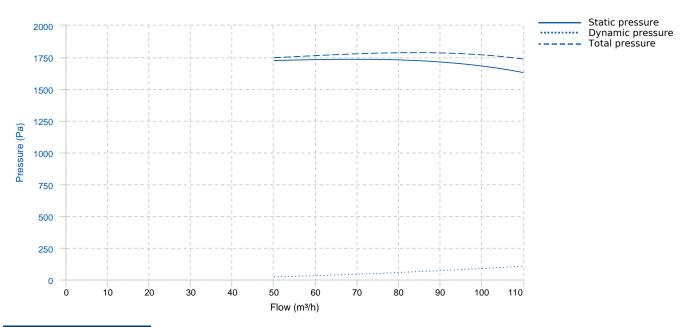
- · Fans for 60Hz and special voltages.
- · 2 speed motor.
- · C4 coating painting
- · Hot dip galvanized
- · Special steel (Cor-Ten A, Hardox...)
- · Inox 304 (normal or electropolished finish)
- · Inox 316 (normal or electropolished finish)
- · Cooling wheel
- · Anticaloric paint
- · Reinforced housing
- $\cdot$  Fully welded housing (waterproof)
- · Insulated housing
- $\cdot \ \text{Split casing (for big sizes)} \\$
- $\cdot$  Inspection door to facilitate maintenance and cleaning
- · Drain plug.
- · Airtight axle
- · Frontal foot
- · Double suction flange
- · Available in non-sparking air passage and standard motor.
- · Other brands of motors.



v10.16.1



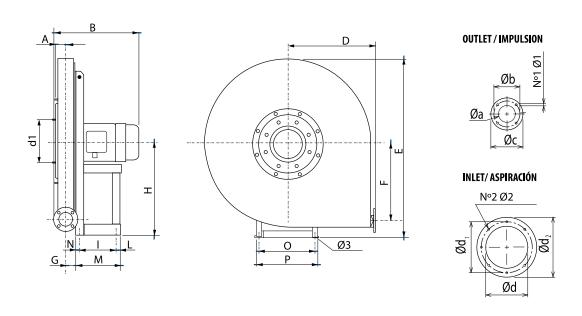
## **PERFORMANCE CURVE**



## TECHNICAL DATA

Fan								
RPM	2800	Approx. weight	29 kg	Max. Flow	120 m³/h			
Motor								
Power	0,25 kW	RPM	2800	I max. (230V)	1,12 A	I max. (400V)	0,65 A	
Size	63	Approx. weight	4.5 kg					

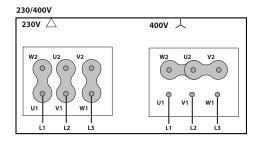
## DIMENSIONS

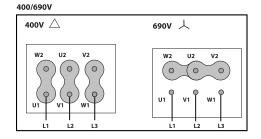




Dimensions (mm)									
А	34	В	280	D	270	Е	550	F	220
G	30	Н	280	1	86	L	14	M	145
N	45	N1xØ1	4x8,5	N2xØ2	№8 M6x20	0	184	Р	206
Ø3	10	Øa	54	Øb	84	Øc	104	Ød	145
Ød1	182	Ød2	215						

## **WIRING DIAGRAM**





### **ACCESSORIES**



SAFETY SWITCH INT 25 3P A REF: INT253PA



ANTI-VIBRATION JOINT JE 45
REF: 300719201



INLET PROTECTION GUARD FOR CENTRIFUGAL FANS RA 145x8 REF: 510001400



CIRCULAR OUTLET CONNECTION FLANGE EI 54x4-54
REF: 510200500



v10.16.1

FREQUENCY SPEED CONTROLLER SFC 230 I 2,5A \* REF: SFC2301003



**ANTI-VIBRATING FLANGE 400º/2H BA-400 15/16 REF:** 960002067



CONECTION FLANGE AC 150 REF: 960003204



OUTLET PROTECTION GUARD FOR FANS RI 54x4
REF: 510100500



FRONTAL FEET SUPORT FS 310 REF: \*GH-FS310



FREQUENCY SPEED CONTROLLER SFC 400 III 1,2A \* REF: SFC400III1







# ANTI-VIBRATION RUBBER BLOCK AVR (GENERIC)

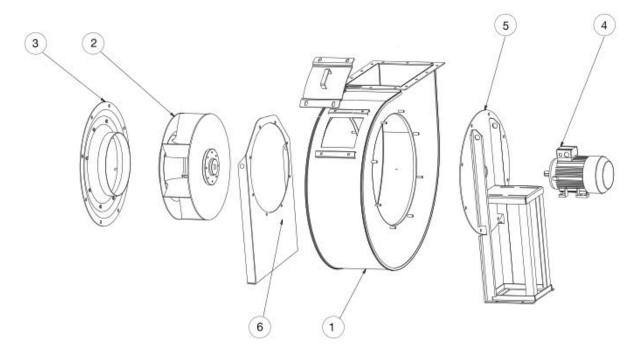


# ANTI-VIBRATION SPRING BLOCK AVS (GENERIC)



## ACOUSTIC CABINS FOR CENTRIFUGAL FANS AB (GENERIC)

## **SPARE PARTS**



	Code	Model	Qty
2	T02403114	TURBINE AAVA 310/P LG	x1
3	502403114SP04	INLET CONE AAVA-AATVA 310/P	x1
4	721001010	MOTOR 0,12kW T2 B5 230/400V	x1