

NIMUS 351 T2 2,2kW ATEX Zone 2: FAN (Ex h IIB T3 Gc) + MOTOR (Ex ec IIC T3 Gc) (NS351290XN)

GENERAL DATA



CENTRIFUGAL FAN WITH BACKWARD IMPELLER, DIRECT DRIVEN WITH FEET MOTOR (B3) ATEX.

MANUFACTURING FEATURES

- Medium pressure centrifugal fan with direct coupling.
- Reinforced housing made of carbon laminated steel, protected against corrosion by powder coating polyester resin RAL 5010. Finish C3.
- Self-cleaning turbine and reinforced impeller with high-performance backward (reaction) blades made of carbon laminated steel dynamically balanced to minimize noise and vibrations. Black painted RAL 9005
- ATEX standard asynchronous motor. ATEX certified according to the zone. Class F insulation. Manufactured with standard voltages: 230/400V 50Hz in three phase motors up to 4kW and 400/690V 50Hz for higher powers.
- Motor with feet (B3) supported on motor support foot.
- Models of size 500 and above are supplied with a front support foot, for the other models the front support foot is optional.

- Working temperature: ambient from -20 $^{\circ}$ C to 40 $^{\circ}$ C, transported air according to the ATEX clasification.

• Available positions (to be indicated in case of order): LG270, LG0, LG45, LG90, LG135,

- LG180, LG225, LG315, RD0, RD45, RD90, RD135, RD180, RD225, RD270, RD315.
- The indicated codes correspond to the model in position LG270

APPLICATIONS

• Ventilation in indoor environments classified as ATEX. Suitable for moving clean or dusty air. Designed to be installed in conduit for suction or impulsion.

- Paint booths
- Collection of dust
- Food industry dryers
- Food processing
- Incineration
- Odor control in industry
- Indoor / outdoor pollution control
- Big buildings
- Malls
- Factories / Industrial buildings
- Warehouses
- Extraction of smoke
- Boilers and ovens
- Manufacture and treatment of chemical products.
- Tunnels, underground stations.

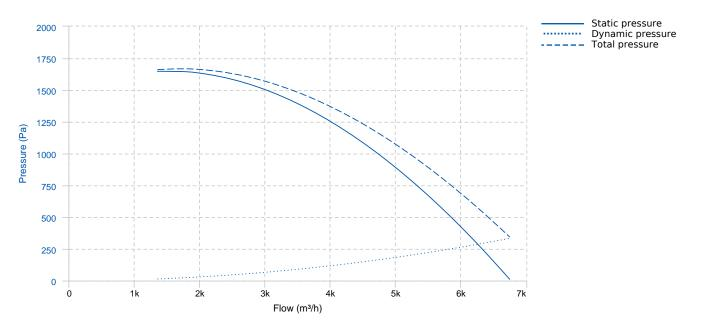
ON DEMAND

- \cdot Fans for 60Hz and special voltages.
- · Inox 304 (normal or electropolished finish)
- \cdot lnox 316 (normal or electropolished finish)
- Inspection door to facilitate maintenance and cleaning
 - · Drain plug.





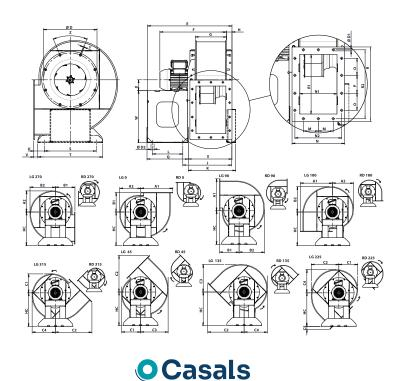
PERFORMANCE CURVE

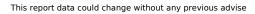


TECHNICAL DATA

Fan													
RPM	2840	Approx. weight	59.12 kg	Max. Flow	6750 m³/h								
Motor													
Power	2,2 kW	RPM	2840	l max. (400V)	5,4 A	Size	90L						
Approx. weight	15 kg	Efficiency (%)	79 %	FP	0.8								

DIMENSIONS

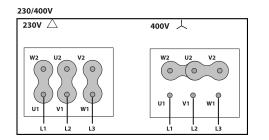


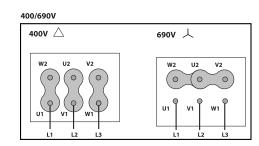




Dimensions (mm)												
A1	441.8	A2	292.4	B1	266.2	B2	352.6	C1	262.3			
C2	500.6	С3	382.7	C4	322.5	C5	40	D	394.5			
D1	11.5	D2	20	E	594.8	F (±)	534	G (±)	233			
Н	35.5	HC	460.6	I	352.4	J	314.9	K	339.4			
L	205	М	92	Ν	304	N1	224	N2	274			
Ο	105	Р	105	Q	282.9	R	435	R1	355			
R2	405	S	397	Т	473	U	67.7	V	29.7			
W	370.6	Х	90	Y	M8	Z	8holes x45º					

WIRING DIAGRAM





ACCESSORIES



INLET PROTECTION GUARD FOR CENTRIFUGAL FANS RA 35/14 REF: 253481901



CONECTION FLANGE AC 350 REF: 960003211

ANTI-VIBRATION JOINT

REF: 300719201

JE 45



ANTI-VIBRATING FLANGE 400º/2H BA-400 35 REF: 960002053



OUTLET FLANGE FOR STORM MODELS EIS 355x224-350 REF: EIS-3522435



OUTLET PROTECTION GUARD FOR STORM FANS RIS 355x224 REF: RIS-35224E2



CIRCULAR-CIRCULAR COUPLING FLANGE ATEX FOR STORM BADS ATEX 350 REF: BADS-3535X0



RECTANGULAR-RECTANGULAR FLANGE ATEX FOR STORM BIDS ATEX 224x355-200 REF: BIDS-35224X0 COUPLING







ATEX SWITCH INT 16 ATEX REF: 510200016X



FREQUENCY SPEED CONTROLLER SFC 400 III 8A * REF: SFC400III8



ANTI-VIBRATION SPRING BLOCK AVS (GENERIC)



FRONTAL FEET SUPORT CPD-N35 REF: CPD-N35



FREQUENCY SPEED CONTROLLER SFC 230 I 10A * REF: SFC230I0010



ANTI-VIBRATION RUBBER BLOCK AVR (GENERIC)



ACOUSTIC CABINS FOR CENTRIFUGAL FANS AB (GENERIC)



MULTIPOSITION FRONTAL FEET SUPPORT CPDMP-N35 REF: CPDMP-N35

